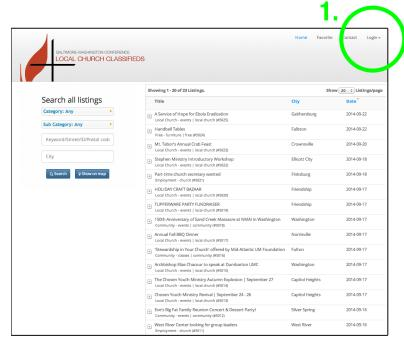
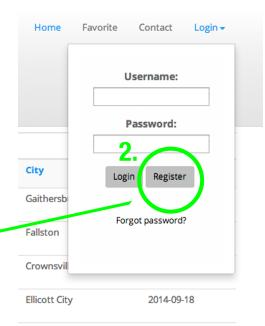
Getting Started

How to Register & Login to the Local Church Classifieds



Click login in the upper right corner.



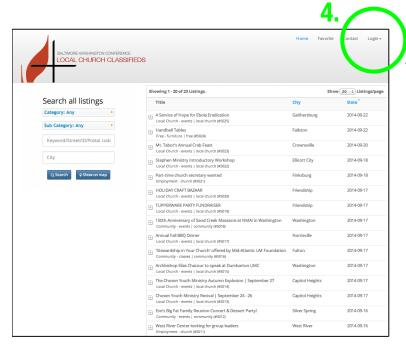
Once the login window appears, click the register button.



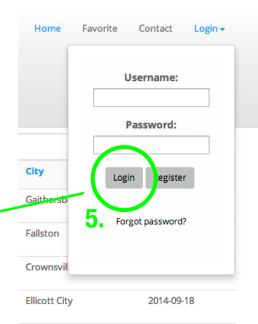
Fill in all the requested information and then click on the green register button.

Getting Started (cont.)

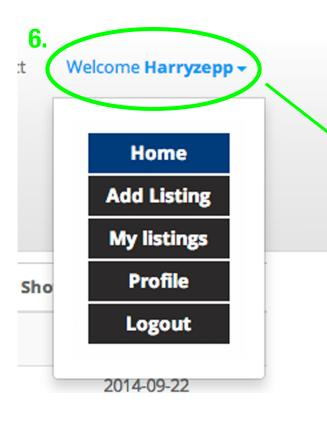
How to Register & Login to the Local Church Classifieds



Click login in the upper right corner.



Once the login window appears, click the login button.



Once you login the login button will turn into the welcome button. To access your listing and profile menu, click the welcome button. The following dropdown menu will appear and you can select your task from that menu. Happy posting!